STRATEGIC BUSINESS TECHNOLOGIES



#### Securing The Customer

Taking relationships to the next level









# 75 percent of employees have admitted stealing from their employers at least once

While 38% admit to stealing from employers at least twice.

- U.S. Chamber of Commerce





The FBI estimates employee theft costs businesses about **7** % of their expected margins

- Federal Bureau of Investigations



## 85% of employees admitted to taking company documents and information they had created

- Federal Bureau of Investigations





55% of organizations say that privileged users are their biggest insider threat risk.

- Verizon 2018 DBIR



The Fraud Triangle











#### 1.) Process, Procedure & Control

- Create and communicate data policies
- Classify and mark all data
- Define processes and procedures for sensitive data
- Utilize EEC's
- Connect HR to IT









#### 2.) Protecting Systems and Data

- Restrict access
- Track access
- Use a document management system
- Control data exporting
- Properly dispose of data
- Restrict personal storage devices
- Take company equipment upon termination
- Do not treat a vendor like an internal employee











#### 3.) Monitor and Alert

- Set access monitoring and reporting on all sensitive files
- Monitor internet usage for spikes to external file storage services like Drop, Onedrive, Google Drive
- Set internal alerts for large data downloads
- Set alerts for configuration changes or password changes on important systems and accounts
- Setup anonymous tip system, but investigate thoroughly before taking action









#### 4.) Tools & Products

- Gallup Q12 surveys
- O365 +Auditing
- Teams / SharePoint migrations
- GPO 2 factor SSO
- BitLocker
- Training





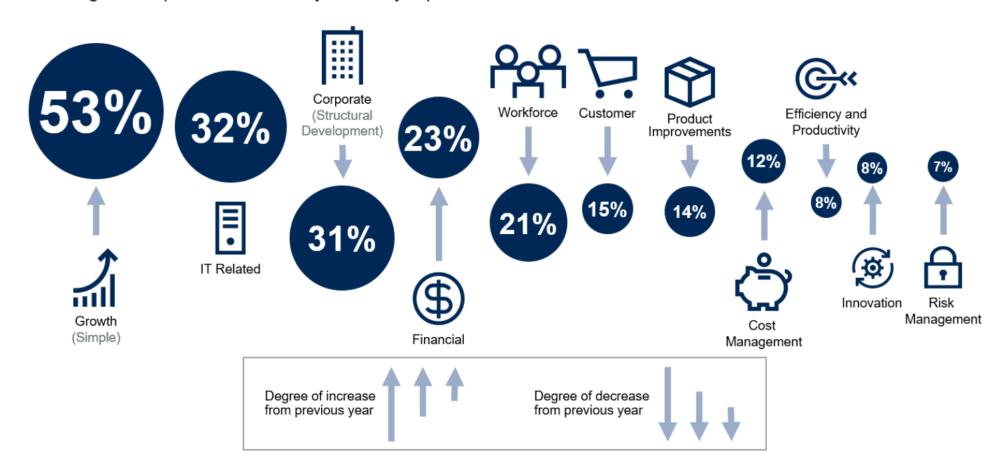




#### Gartner Survey Results - 2019

#### **Business Priorities — Top 11**

Percentage of Respondents Ranked by Summary Top Three Mentions







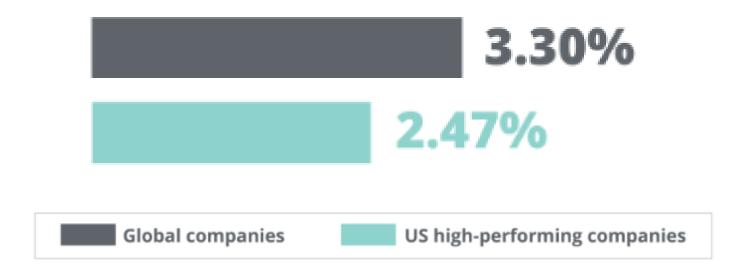






#### The IT Budget

#### IT budget as a percentage of overall revenue



Source: Deloitte 2016-2017 Global CIO Survey, N=1,081, 747, 1,133.

Deloitte Insights | deloitte.com/insights









#### **Overall Trends**

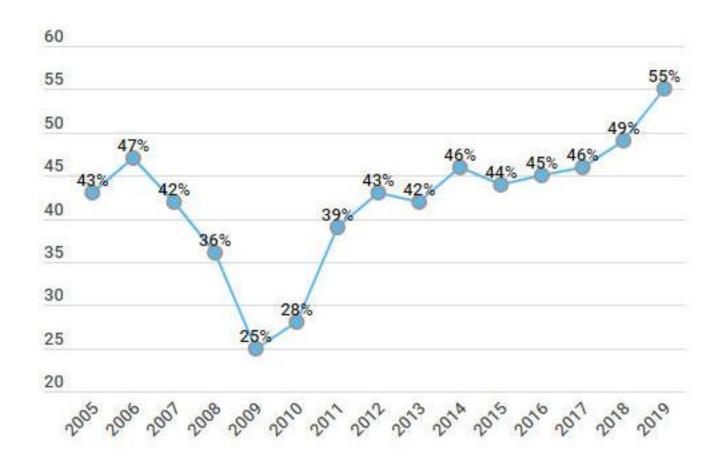


Chart: Harvey Nash-KPMG

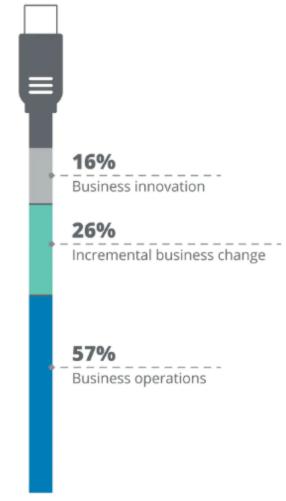








## The IT Budget



Source: 2016–2017 Global CIO Survey, N=1,081.

Deloitte Insights | deloitte.com/insights

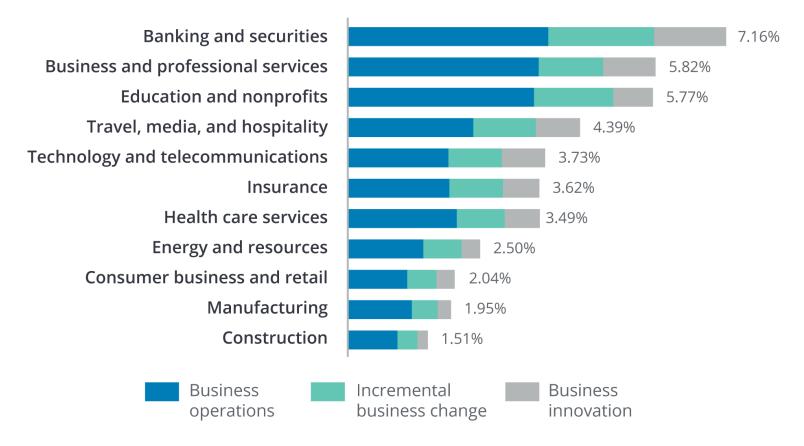








### Refining Your Budget



Source: 2016–2017 Global CIO Survey, N=1,081.

Deloitte Insights | deloitte.com/insights





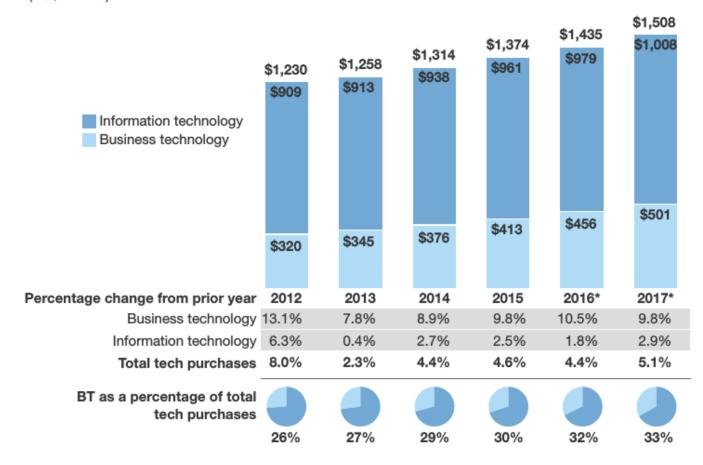






#### Long Term Trends

US business and government total purchases of tech goods, services, and staff (US\$ billions)













#### Long Term Trends

#### Share of IT- vs Business-Funded IT Spending in Western Europe

(2016-2021)











## Change / Acceptance =

## Perceived Reward Perceived Risk





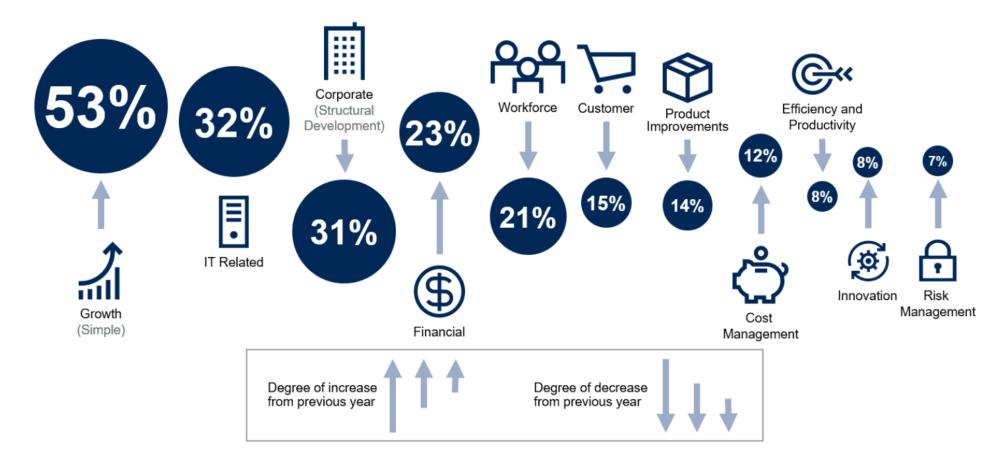




#### Gartner Survey Results - 2019

#### **Business Priorities — Top 11**

Percentage of Respondents Ranked by Summary Top Three Mentions











#### Example: Selling The Bigger Picture

O365 Solution with advanced communications, SharePoint Migration, OneDrive Migration, Workstation Encryption, Auditing



More Digitization Opportunities



Lower Total Cost of Ownership



OpEx vs. CapEx



More Collaboration
Better Communication



More Stable
More Redundant



Better Able to Serve Customers Any Time, Any Where



Latest, Most Productive Tools



Adds Monitoring, Auditing, End-Point Security, and Greater Compliancy





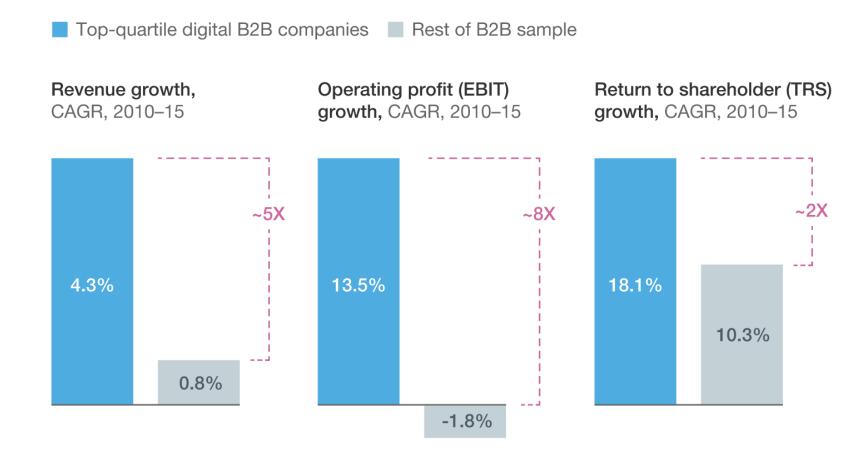


Make Me a Digital Leader





#### Digital Leader Performance



McKinsey&Company | Source: McKinsey Digital Quotient®, Capital IQ










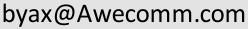
## Sell Solutions Into The Opportunity

AWECOMM

- Growth
- Profit
- Agility
- Culture
- Stability
- IterativeImprovement
- Innovation













#### Rate This Session In The App

1. Tap on Agenda icon



- 2. Tap on the session you want to rate
- 3. Rate session on scale of 1 7(7 being highest!)
- 4. Write a comment (if you want)
- 5. Hit Submit!

